Established in 1999

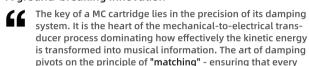


Our team has always adhered to the idea that High Fidelity audio should serve the musical art. Since 2019, we proudly introduces the G series to the world, with the name Skyanalog.

Started as an OEM company, with more than 20 years of research, we gradually developed our core technologies. With the ability to develop and manufacture independently, we had been OEM for many well-known brands from all over the world.

Suspension

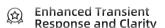
A ground-breaking innovation







component works in harmony.





Specification

Skyanalog G-2MKII

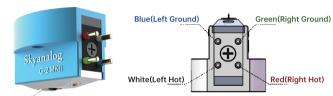
PHYSICAL		ELECTRICAL	
CANTILEVER	RUBY	OUTPUT VOLTAGE	0.32mV
STYLUS	ELLIPTICAL	IMPEDANCE	6 OHMS
STYLUS RADIU	,,	FREQUENCY RESPONSE	20-25kHz
VTA	20°		
COIL	SQUARE 6N OCC	CHANNEL SEPARATION	30dB+
WEIGHT	10.7GRAMS	CHANNEL BALANCE	~0.5dB

DYNAMIC	TRACKING ABILITY @315Hz	70µM
DINAMIC	DYNAMIC COMPLIANCE	13µM/mN
	RECOMMENDED LOADING	200-470 OHMS
OFTUD	TRACKING FORCE	1.0-1.5GRAMS
SETUP	TONEARM MASS	MEDIUM
	OPTIMAL TEMP	23 ℃
	BREAK-IN PERIOD	30HOURS

WE HOLD THE RIGHTS TO CHANGE THE SPECIFICATIONS WITHOUT NOTIFYING CUSTOMERS

A meticulous procedure demanding patient

Connect the lead wires to the pins as defined below with color codings. Note: Never solder the terminal pins as it may damage the internal coil windings.



Now, remove the stylus protector and mount the cartridge in the headshell with the supplied screws. Next, adjust the Vertical Tracking Force(VTF) to ~1.3grams. At this stage, cartridge alignment is required. We recommend using commercially available protractors, templates and tools(not supplied) to ensure the pickup components and the tonearm are properly aligned for optimal tracking.

Try experimenting with different VTF and corresponding VTA and Anti-Skating to find the optimal tracking statistics in your environment. A meticulous setup will be rewarded with better sound performance.

Warranty

The cartridge is warranted for a period of TWO YEAR from the date of purchase against electrical and mechanical defects provided the instructions have been adhere to. The warranty does not cover stylus wear or any damage to the stylus assembly resulting from improper use or abuse. The guarantee will be void if the cartridge is damaged due to human error, accident, or modification. The warranty is limited to the region of purchase. Our dealers and distributors are only contractually obligated to service products sold through them and may charge a non-refundable inspection or courier fee if necessary.

Stylus Cleaning

With prolonged use, the stylus can collect dust and other contaminants from vinyl records. This buildup can affect sound quality and even damage the stylus assembly. When cleaning the stylus, use a soft brush and clean from back to front to avoid damage.

Be cautious when using commercial cleaning solutions, as they may be harmful to the stylus and its adhesive. No alcoholic ingredients are allowed.

Skyanalog

Designed and Manufactured in P.R.C. www.skyanalog.com All Rights Reserved By Skyanalog

User Manual

G-2MKII

Moving Coil Phono Cartridg by Skyanalog

USER

